Supplier Enablement

SAP Ariba

- 1. How to connect with us?
- 2. How to register your account?
- 3. How to configure your account?
- 4. How to start invoicing?



2 3

All rights reserved. © 2020 Proximus Boulevard du Roi Albert II, 27 - B-1030 Brussels

Electronic invoice via SAP Ariba

Agenda

- 1. Before you start invoicing (slide 3)
- 2. How to invoice the PO in Ariba
 - 2.a. PO line item configured (slides 11-15)
 - 2.b. PO line item to configure (slides 16-19)
 - 2.c. Blanket PO to configure (slides 20-24)
 - 2.d. Other tax (slides 25-26)







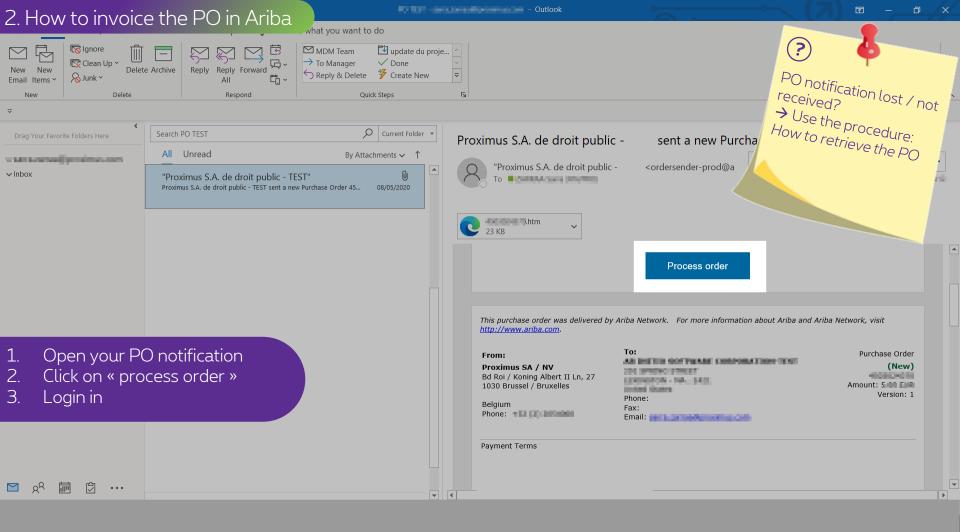
Make sure that the PO is available in Ariba Network

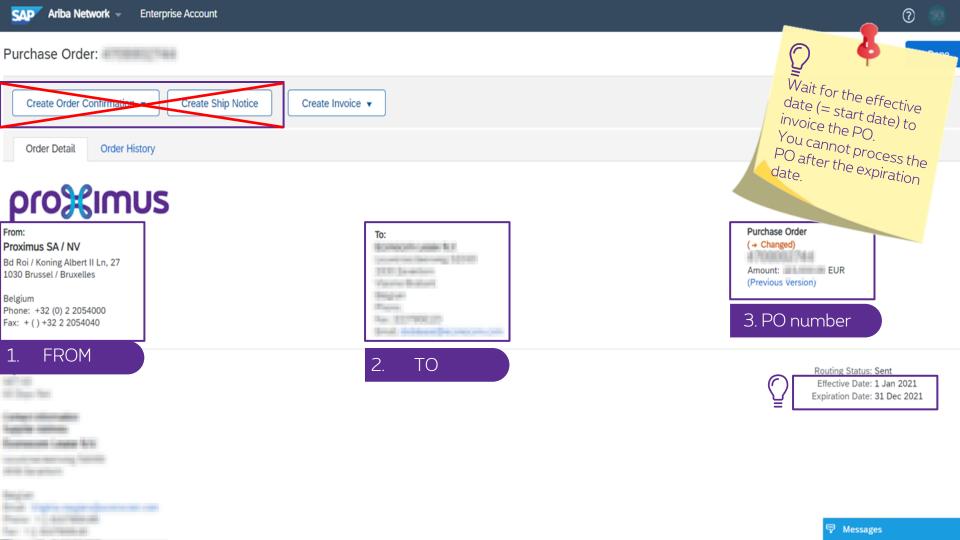


The PO fulfilled partially or completely



DO NOT send the PDF invoice.





2. How to invoice the PO in Ariba

Create Order C	Create Order Confirmation 🔻							
Order Detail	Order History							

proXimus

From: Proximus SA / NV Bd Roi / Koning Albert II Ln, 27 1030 Brussel / Bruxelles

Belgium Phone: +32 (0) 2 2054000 Fax: + () +32 2 2054040

Payment Terms

-

Lugile Intern

former land \$10

the location of the

lange of

Name of Address of Street of Streeto

Create Invoice 👻
Standard Invoice
Credit Memo
Line-Item Credit Memo

To:

BORION LABORES Incompany STAT STELENATION Page 1 Name Name Statement St Purchase Order (+ Changed) Amount: EUR (Previous Version)

> Routing Status: Sent Effective Date: 1 Jan 2021 Expiration Date: 31 Dec 2021

6

2. How to invoice the PO in Ariba	0 🤍
Create Invoice	Update Save Exit Next
 Invoice Header 	* Indicates required field Add to Header 🔻
Summary	
Purchase Order: # the set of the	Subtotal: EUR View/Edit Addresses Total Tax: 0.00 EUR Amount Due: EUR
Invoice Date:* 4 Mar 2021	
Service Description:	
Remit To	
Belgium Bill To: Proximus SA / NV	
This steps contains 2 parts: 1. The invoice header.	
Header level shipping Line level shipping	
Ship From:	Ship To: View/Edit Addresses
	Deliver To:

2. How to invo	nico tho	D() in Ariba	Customer VAT					
			Customer VAT/Tax II	D:* BE0202239951				
Supplier Commercial* Identifier:	Information 2014		Supplier Legal Forn	n:* Carponalism				
Supplier Commercial Credentials:		1.						
Add to Header 🔻								
Line Items						1 Line Item	s, 1 Included, 0 F	reviously Fully Invoiced
Insert Line Item Options	Tax Category:	0% VAT / export tax rate	Shipping Documents	Special Handling Discount			A	dd to Included Lines
No. Include	Туре	Part #	Description	Customer Part #	Quantity	Unit	Unit Price	Subtotal
1	MATERIAL		301.00900004 inter-8017 - 4389 6300		1	H87	115,000.00 EUR	115,000.00 EUR
This steps co 2. And « the l				Price Unit Quantity: 1 Description:				
Line Item Action]					

	Update		Save		Exit		Next
--	--------	--	------	--	------	--	------

2. How to invo	pice the PO in Ariba					0
Create Invoice				Update	Save	Exit Next
 Invoice Header 					* Indicates required field	Add to Header 🔻
Summary Purchase Order: Invoice #:* Invoice Date:* Service Description:			Subtotal: EUR Total Tax: 0.00 EUR Amount Due: EUR			View/Edit Addresses
Remit To						
Bill To:	Belgium Proximus SA / NV Brussel / Bruxelles Belgium	1. 2. 3. 4.	Invoice# = invoice num Invoice date = creation Bill to= no blocking me completed corretly View/Edit addresses =	date (J-10 ssage mear	ns that the banl	
Shipping						
<u> </u>	el shipping (i) () Line level shipping (i)					
Ship From:	Formation Lange 101		Ship To:			View/Edit Addresses
			Deliver To:	Balli		

2. How to invoice the PO in Ariba

Supplier	VAT				Customer VAT				0	1	
Su	pplier VAT/Tax ID:*	00000102702			Customer VAT/Tax ID:*	BE0202239951			\mathcal{Q}	Ψ	
Sup	plier Commercial* Identifier:	B00054325783			Supplier Legal Form:*	Cargonalises]	These fiel	des	
Line	dd to Header v Items]						1 Line Items	These fiel automatic completed your accou correctly co	ally ally I if nt is nfigured	biced
		Tax Category:	0% VAT / export tax ra	ite Sh	nipping Documents S	pecial Handling Di	scount		A	dd to Included Lines	s
	No. Include	Туре	Part #	Description		Customer Part #	Quantity	Unit	Unit Price	Subtotal	
	1 💿	MATERIAL		301.803HOE304 ineu	e - Hillell - KERRE KERRO		1	H87	115,000.00 EUR	115,000.00 EUR	
	Pricing Details	U	Price Unit: H87 Init Conversion: 1			Price Unit Quantity: 1 Description:					
	Тах										
Ļ [Line Item Actions	s 🔻 Dele	ete Reset Tax fr	om PO							

2.a. PO line configured

Suppli	er VAT					Customer	VAT						
S	Supplier V/	AT/Tax ID:*	0040102701			Custo	omer VAT/Tax ID:	* BE0202239951					
S		ommercial* Identifier:	B00054335384			Supp	plier Legal Form:	Carpenation]		
S	upplier Co Cr	ommercial edentials:			11								
	Add to H	leader 🔻]										
Line	e Items										1 Line Iter	ns, 1 Included, 0 P	reviously Fully Invoiced
Insert	Line Item	Options	Tax Category:	0% VAT	Γ / export tax rate	Shipping Doct	uments	Special Handling	Discount			A	dd to Included Lines
	No.	Include	Туре	Part #		Description		Customer Part #		Quantity	Unit	Unit Price	Subtotal
	1		MATERIAL			BOLICONCERN INFO - REAL-	ARRY KIEGO			1	H87	115,000.00 EUR	115,000.00 EUR
	Pricing	Details	L	Price U Init Convers	Unit: H87 sion: 1			Price Unit Quantity: 1 Description:					
	Тах												
Ļ	Line I	tem Actions	s 🔻 🛛 Del	ete	Reset Tax from F	0							

2.a. PO line configured

Supplie	r vat					Customer VAT					
Si	upplier VAT/Tax ID:*	00040102.703				Customer VAT/Tax ID:	* BE0202239951				
Su	pplier Commercial* Identifier:	W10054325763				Supplier Legal Form:	Carganatian:				
Su	pplier Commercial Credentials:			12							
	Add to Header 🔻						's possible to in :k on "update" if				
Line	Items								1 Line Item	ns, 1 Included, 0 P	reviously Fully Invoiced
Insert L	ine Item Options	Tax Category:	0% VAT / e>	port tax rate	<u> </u>	Shipping Documents	Special Handling	ount		A	dd to Included Lines
	No. Include	Туре	Part #		Description		Customer Part #	Quantity	Unit	Unit Price	Subtotal
	1 💿	MATERIAL			BEE BODINOESDA IN	na - 80x7 - KERN KEDD		1	H87	115,000.00 EUR	115,000.00 EUR
	Pricing Details	U	Price Unit: nit Conversion:				Price Unit Quantity: 1 Description:				
	Тах										
Ь (Line Item Action	s 🔻 🗌 Dele	ete Re	set Tax from PO]						

Update

Save

Next

2.a	a. PO line configured			
Supplier V	/AT	Customer VAT		(Fi) pu sola
Supp	pplier VAT/Tax ID:*	Customer VAT/Tax ID:* BE020	02239951	Select "exempli"
Supp	olier Commercial*	Supplier Legal Form:*	ration	(i)ou selecto % VAT, Select "exempt" in "Exempt details"
Supp	olier Commercial Credentials:			The drop menu "Exempt detail" will appear as soon as you select the vat rate.
Add	dd to Header 🔻	Flag the box « Tax categors Select the right VAT rate	e in the drop menu	Vat rate.
Line It	tems	Click on « Add to include	d lines »	
	e Item Options Tax Category: 0% VAT / export tax rate	Click on « Add to included		Add to Included Lines
	e Item Options	Shipping Documents Special H		Add to Included Lines Unit Unit Price Subtotal
	e Item Options Tax Category: 0% VAT / export tax rate	Shipping Documents Special H	landling Discount	
Insert Line	e Item Options Tax Category: 0% VAT / export tax rate No. Include Type Part #	Shipping Documents Special H Description Custom Price Un	landling Discount	Unit Unit Price Subtotal
Insert Line	e Item Options Tax Category: 0% VAT / export tax rate No. Include Type Part # 1 MATERIAL Pricing Details Price Unit: H87	Shipping Documents Special H Description Custom Price Un	landling Discount ter Part # Quantity 1	Unit Unit Price Subtotal

2.a. PO line configured

Supplier VAT		Customer VAT			
Supplier VAT/Tax ID:*	12.704	Customer VAT/Tax ID:	* BE0202239951		
Supplier Commercial*	an bu	Supplier Legal Form:	Carpornation:		
Supplier Commercial Credentials:					
Add to Header 🔻					
Line Items				1 Line Items, 1 Include	ed, 0 Previously Fully Invoiced
Insert Line Item Options	gory: 0% VAT / export tax rate	Shipping Documents	Special Handling Discount		Add to Included Lines
No. Include Type	Part #	Description	Customer Part # Qu	uantity Unit Unit	Price Subtotal
1 • MATE	RIAL	BOLISCINGED INT - ROLT - KERNIKEDD		1 H87 115,000.00	EUR 115,000.00 EUR
Pricing Details	Price Unit: H87 Unit Conversion: 1		Price Unit Quantity: 1 Description:		
Тах					
Line Item Actions •	Delete Reset Tax from Po	D			<u>_</u>
				Update Save	Exit Next

2. b. PO line to configure	Customer VAT		
Supplier VAT/Tax ID:*	Customer VAT/Tax ID:*	BE0202239951	
Supplier Commercial * Identifier:	Supplier Legal Form:*	Corporation	
Supplier Commercial Credentials:			
Add to Header 🔻			
Line Items			0 Line Items, 0 Included, 0 Previously Fully Invoiced
Tax Category: 0% VAT / export tax rate	✓ Discount		Add to Included Lines
No. No. Include Type Par	rt # Description	Customer Part # Quantity Unit	Unit Unit Price Subtotal
→ 1 Not Available	ning/ARKinsialine 10 Consult 2013		Add/Update 🔻
Line Item Actions Delete Reset Tax from P	20		

2. b. PO li	ne to con [.]	figure		Customer VAT						
Supplier VAT/Tax ID:*	0007972090			BE0202239951]					
Supplier Commercial* Identifier:	REPORTED IN			Supplier Legal Form:*	Corporation					
Supplier Commercial Credentials:		1								
Add to Header 🔻]									
Line Items							0 Line Item	ns, 0 Included,	0 Previously F	ully Invoiced
Insert Line Item Options	Tax Category:	0% VAT / export tax rate	↓ Disc	ount					Add to Include	ed Lines
No.	No. Include	Туре Ра	t #	Description	Customer Part # Qu	uantity Unit	Unit	U	nit Price Sub	btotal
1		Not Available	ring/NEX Installer BD Consult 2	01.				Add/Update	•	
L Current de la companya de la compa									t/Catalog Items	
Line Item Actions	5 v Delete	e Reset Tax from F	20					Add Genera	Service	
								Add Labor S		
								Add Materia	ι	
						Update		Save	Exit	Next

2. b. PO line to configure Customer VAT (i)Supplier VAT/Tax ID:* Customer VAT/Tax ID:* Statement of the local division of the local BE0202239951 You can use "PU" if the Supplier Commercial* Supplier Legal Form:* Corporation Identifier: unit could not be specified. Supplier Commercial Credentials: Add to Header 🔻 1 Line Items, 1 Included, 0 Previously Fully Invoiced Line Items Insert Line Item Options Discount Add to Included Lines 0% VAT / export tax rate $\mathbf{\vee}$ Tax Category: i No. Customer Part # Quantity Unit Unit Price Subtotal Include Туре Part # Description here the basis of the state Not Available Add/Update 🔻 . ۲ SERVICE Service description 1 0.00 EUR Service Period Service Start Date: Service End Date:

2. b. PO line to configure	Customer VAT	
Supplier VAT/Tax ID: *	Customer VAT/Tax ID: * BE0202239951	\sim $+$
Supplier Commercial	Supplier Legal Form: * Corporation	If you select 0% VAT
Supplier Commercial Credentials:		If you select 0% VAT, Select "exempt" in "Exempt details"
Add to Header 🔻	Check the box « Tax category » Select the right VAT rate in the drop Click on « Add to included lines »	menu
Insert Line Item Options		
Tax Category: 0% VAT / export tax rate	Taxes	Add to Included Lines
	0% VAT / export tax rate	
No. Include Type Part #	12% VAT / 12,00 % Belgium tax rate tomer Part # Quantity Unit	Unit Price Subtotal
▼ 1 Not Available	0% VAT / art.44 belgium tax code	Add/Update 👻
1 O SERVICE	0% VAT / art. 20 co-contractant (reverse charge) 21% VAT / 21,00 % Belgium tax rate	0.00 EUR
	0% VAT / intra-comm tax rate	
Service Period Service Start Date:	6% VAT / 6,00 % Belgium tax rate Service End Date:	
Tax	Other Tax If you don't see the drop down l please go to the slide 25.	ist with the different vat rate,

2.c. Bl	anket PO	– to configu	ire	(Customer VAT		
Supplier VAT/Tax I	ID: •				Customer VAT/Tax ID: *	BE0202239951	
Supplier Commerc Identifi	ial er:				Supplier Legal Form: *	Corporation	
Supplier Commerc Credentia							
Add to Header	•						
Blanket PO Item	s						
Line	Quantity	UOM	Price	Part #	Auxiliary Part ID	Description	Subtotal
1	Undisclosed	PU	Undisclosed	Not Available		2010/02/02/02/02/02/02/02/02/02/02/02/02/02	Undisclosed
Create 🔻	Edit Del	lete					



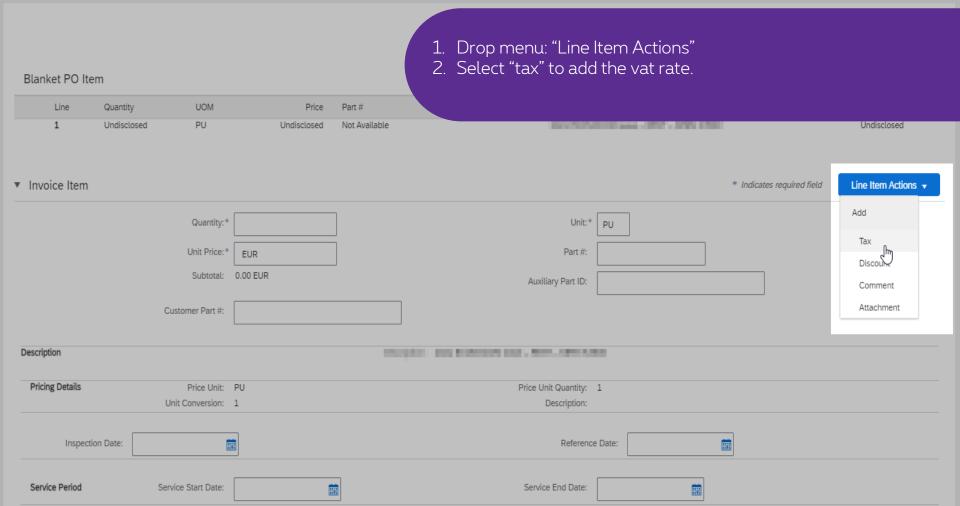
2.c. Blanket PO – to configure

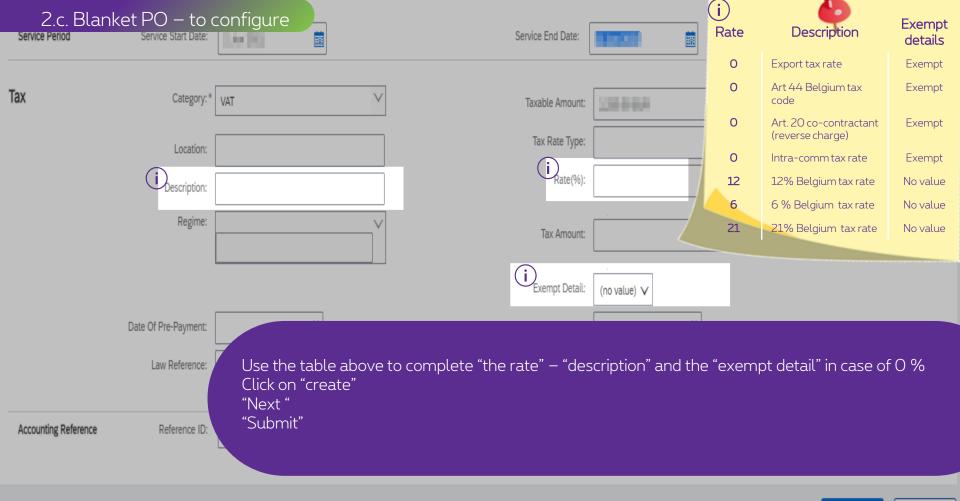
Customer VAT

Supplier VAT/Tax IC	D:*				Customer VAT/Tax ID:*	BE0202239951	
Supplier Commercia Identifie	ial *				Supplier Legal Form:*	Corporation	
Supplier Commercia Credentials							
Add to Header	•	<u>/</u>			 Select the l "Create" "Service" 	ine item	
Blanket PO Items	S						
Line	Quantity	UOM	Price	Part #	Auxiliary Part ID	Description	Subtotal
	Undisclosed	PU	Undisclosed	Not Available		20.0000 (Conc. 101.0000)	Undisclosed
Create Goods Service	Edit	Delete					
0							

Blanket PO Iter	n			i i i i i i i i i i i i i i i i i i i	L. Complete the "quantity 2. Complete the "unit prid 3. The "service period" is	ce"	ry but could be	e completed
Line	Quantity	UOM	Price	Part #				
1	Undisclosed	PU	Undisclosed	Not Available	28.80900949			Undisclosed
▼ Invoice Item	ľ	Quantity: * Unit Price: * Subtotal: Customer Part #:	EUR 0.00 EUR		Unit: * PU Part #: Auxiliary Part ID:		* Indicates required field	Line Item Actions 🔻
Description				Description:	BUDDOODHAR - NH - KN CER			
Pricing Details		Price Unit:	PU		Price Unit Quantity: 1			
		Unit Conversion:	1		Description:			
Inspection	n Date:				Reference Date:			
Service Period		Service Start Date:		H	Service End Date:	E		

Cancel





Create Cancel

		2. d. (Dther		Discount				(i) Rate	Description	Exempt details
	No.	Include	Туре	Part #	Description	Customer Part #	Quantity	Unit	0	Export tax rate	Exempt
▼ 1				Not Available					0	Art 44 Belgium tax code	Exempt
	No. 1	Include	Type SERVICE	Part #	Description	Customer Part #	Quantity	Unit	0	Art. 20 co-contractant (reverse charge)	Exempt
									0	Intra-comm tax rate	Exempt
Servio	e Period		Service St	tart Date:		Service End Date:	8.00 BB		12	12% Belgium tax rate	No value
									6	6 % Belgium tax rate	No value
Тах			C	Category: * VAT	\checkmark	Taxable Amount:			21	21% Belgium tax rate	No value
			l	Location:		Tax Rate Type:					_
			(i) Des	scription:		(i) Rate(%):					- 1
				Regime:	Y	Tax Amount:					- 1
						Exempt Detail:	(no value) 🗸				- 1
			Date Of Pre-P	Payment:		Date Of Supply:	12.00				
			Law Re	eference:		Triangular	Transaction				
Line	Item Actions	▼ Del	ete Rese	t Tax from PO							- L -

Sometimes, the different vat rate are not proposed . The only option that you get is « Other tax » or « VAT »- select what you get. Follow the steps above to configure the VAT manually.

2. d. Other tax											
			egory: VAT		Discount					Add to Inclu	uded Lines
		Include	Туре	Part #			Customer Part #	Quantity	Unit Price		
v 1				Not Available						Add/Update 🔻	
			Туре	Part #	Description		Customer Part #	Quantity	Unit Price		
	1	۲	SERVICE					9			
Service Pe	riod		Service St	tart Date:	a de la companya de la compa		Service End Date:				
Тах				Category: * VAT	V		Taxable Amount:				Remove
							Tax Rate Type:				
				Regime:	ľ		Tax Amount:				
								(no value) 🗸			
				Payment:	1						
							Triangular Tra				
L Line Item	n Actions 🔻	Dele	ete Rese	t Tax from PO		1	NI				
							Next" Submit"				

Thank You

More info? www.proximus.com/suppliers/ariba

